

PRO-TW2L

OWNER'S MANUAL

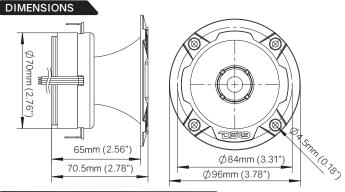


400W MAX

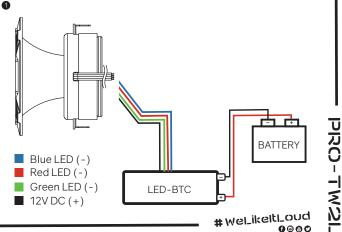
200W RMS







INSTALLATION & CONNECTION OPTIONS:

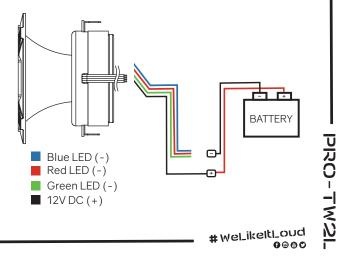


0000



To connect without LED Control Module (LED-BTC), Connect as Shown in the Following Diagram:

Black wire "BK" Connected to Battery Positive (+) 12V White Color Light "R"; "B" and "G" Connected to Battery Negative (-) Green Color Light "G" Connected to Battery Negative (-) Red Color Light "R" Connected to Battery Negative(-) Blue Color Light "B" Connected to Battery Negative (-) Purple Color Light "R" and "B" Connected to Battery Negative(-) Yellow Color Light "R" and "G" Connected to Battery Negative (-) Cyan Color Light "B" and "G" Connected to Battery Negative (-)





- ALUMINUM SUPER BULLET TWEETER
- TRANSPARENT POLYCARBONATE BODY AND BULLET
- FREQUENCY RESPONSE 3.5KHz-20KHz
- SURFACE RING BRUSHED SILVER FILM HOT STAMP
- CAPACITOR CROSSOVER INCLUDED
- 8 OZ Y30 FERRITE MAGNET
- ZINC PLATED TOP AND BACK PLATE
- 1" HIGH TEMPERATURE KAPTON VOICE COIL
- 1 METER RGB LED INPUT WIRE
- RGB LED BUILT IN BODY
- 200 WATTS RMS POWER
- 400 WATTS MAX POWER
- IMPEDANCE 4 OHMS
- SENSITIVITY 103.5 dB
- BT CONTROL MODULE APP (LED-BTC) FOR [] MULTI-FUNCTION FOR RGB LED LIGHTING (SOLD SEPARATELY)