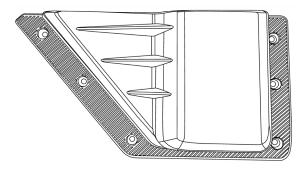


Part # HFB-08-005

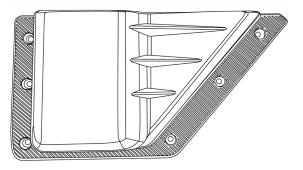
Door Panel Pockets w/ Cup Holders - Front, Bronco

Components and Hardware:

1.



2.



Components and Hardware:

1.	Door Panel Pocket with Cup Holder, Front-Driver Side((1)
2	DeDoor Panel Pocket with Cup Holder Front-Passenger Side (1	١

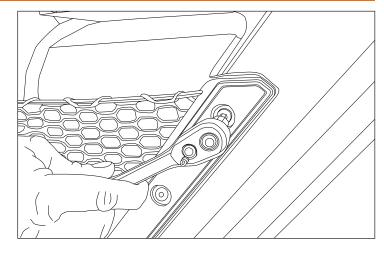
Tools for Installation:

• T30 Torx Bit or Screwdriver

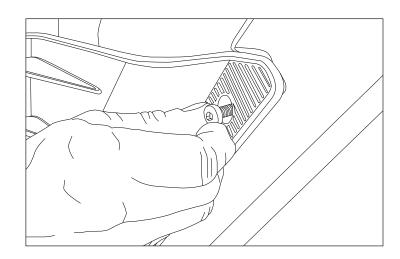


Door Panel Pockets w/ Cup Holders - Front, Bronco

1. Remove the OE hardware and net. Set aside OE hardware for later use.



2. Position Door Panel Pocket to line up with the OE holes. Install using the OE hardware.



3. Repeat on the other side.

