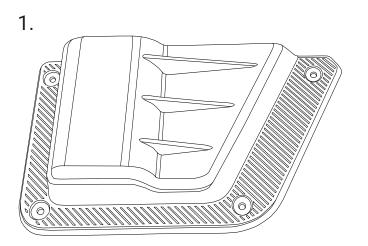
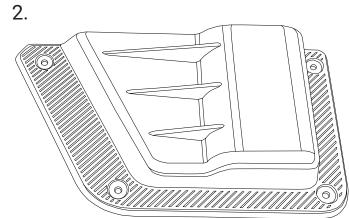


Part # HFB-08-006

## Door Panel Pockets w/ Cup Holders - Rear, Bronco

## **Components and Hardware:**





### **Components and Hardware:**

1.	Door Panel Pocket with Cup Holder, Rear-Passenger Side(1
2.	Door Panel Pocket with Cup Holder, Rear-Driver Side(1
3.	Self Tapping Screws(8

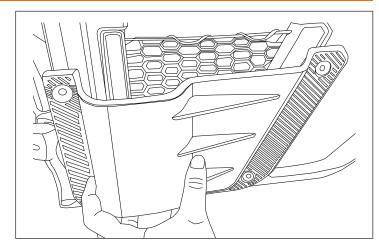
#### **Tools for Installation:**

Phillips Head Screw Driver

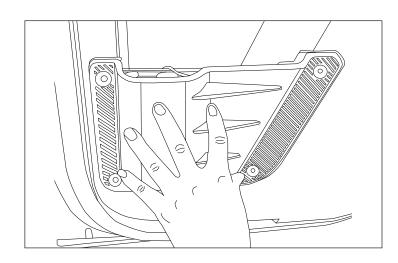


## Door Panel Pockets w/ Cup Holders - Rear, Bronco

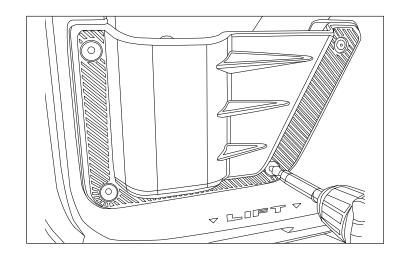
1. Align door panel pocket with factory netting.



2. Hold in place.



3. Secure with provided self-tapping screws.





# Door Panel Pockets w/ Cup Holders - Rear, Bronco

4. Final installation. Repeat on other side.

